

Part No: CEM-1612

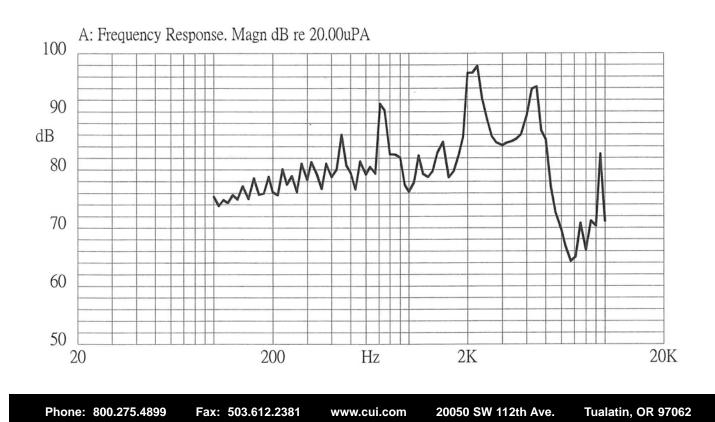
Description: magnetic buzzer

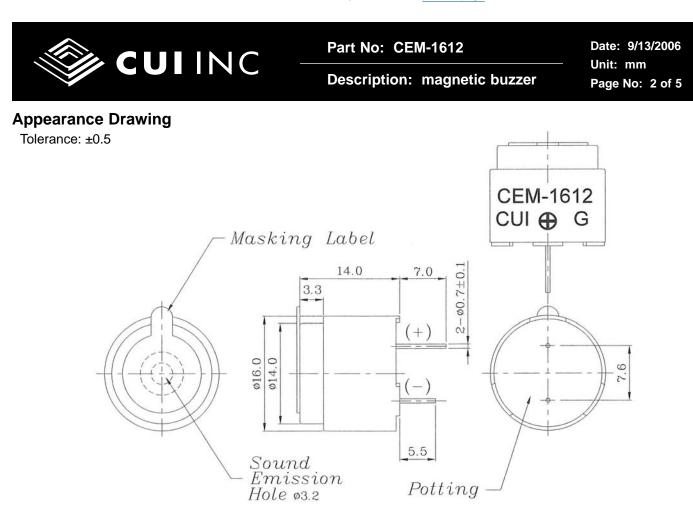
Date: 9/13/2006 Unit: mm Page No: 1 of 5



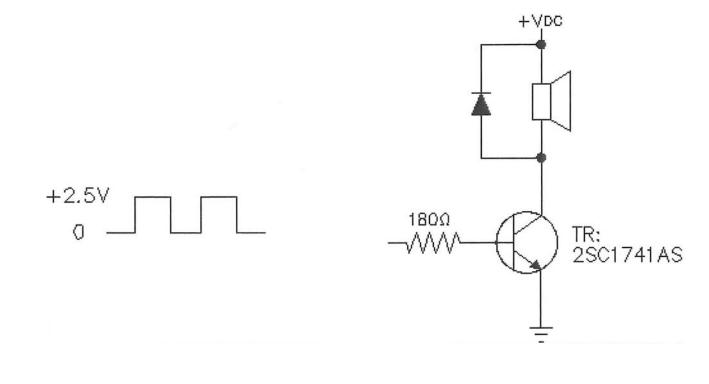
Specifications		
Rated voltage	12 Vо-р	Vo-p ▲
Operating voltage	6.0 - 18.0 Vo-p	_ ↓ ov
Mean current	40 mA max.	Applying rated voltage, 2048 Hz square wave, ½ duty
Coil resistance	115.0 ±17.0 Ω	
Sound output	Min. 85 (Typical 97) dBA	Distance at 10cm (A-weight free air). Applying rated voltage of 2048 Hz, square wave, ½ duty.
Rated frequency	2,048 Hz	-
Operating temperature	-20 ~ +60° C	
Storage temperature	-30 ~ +70° C	
Dimensions	ø16.0 x H14.0 mm	See attached drawing
Weight	4.6 g	
Material	PPO (Black)	
Terminal	Pin type (Au Plating)	See attached drawing
RoHS	yes	

Frequency Response Curve





Measurement Method





Part No: CEM-1612

Description: magnetic buzzer

Date: 9/13/2006 Unit: mm Page No: 3 of 5

Mechanical Characteristics

Item	Test Condition	Evaluation Standard
Solderability ¹	Lead terminals are immersed in rosin for 5	90% min. lead terminals should
	seconds and then immersed in solder bath	be wet with solder.
	of 270 \pm 5°C for 3 \pm 1 seconds.	(Except the edge of the terminal.)
Soldering Heat Resistance	Lead terminals are immersed up to 1.5 mm	
-	from the buzzer's body in solder bath of	No in interference in operation.
	260 ±5°C for 3 ±1 seconds.	
Terminal Mechanical Strength	Apply a force of 9.8 N (1.0 kg) to each terminal	No damage or cutting off.
_	in each axial direction.	
Vibration	The buzzer will be measured after applying	After the test, the part should
	a vibration amplitude of 1.5mm with 10 to 55 Hz	meet specifications without any
	band of vibration frequency to each of	damage to the appearance and
	the 3 perpendicular directions for 2 hours.	the SPL should be within
Drop Test	The part is to be dropped from a height of	±10 dBA of the initial
-	75 cm onto a 40 mm thick wooden board 3 measurement.	
	times in 3 axis (X, Y, Z) for a total of 9 drops.	

Notes: 1. Not recommended for wave soldering

Environment Test

Item	Test Condition	Evaluation Standard	
High temp. test	The part will be subjected to +70°C for 96 hours.		
Low temp. test	The part will be subjected to -30°C for 96 hours		
Thermal shock	The part will be subjected to 10 cycles. One cycle will consist of:	After the test, the part should meet specifications without any damage to the appearance or performance except SPL. After 4 hours at 25°C, the SPL should be within ±10 dBA of the initial measurement.	
	+70℃ -30℃ 30 min. 4 60 min.		
Temp./Humidity cycle	The part shall be subjected to 10 cycles. One cycle will be 24 hours and consist of:		



Part No: CEM-1612

Description: magnetic buzzer

Date: 9/13/2006 Unit: mm Page No: 4 of 5

Reliability Tests

Item	Test Condition	Evaluation Standard
Operating (Life Test)	1. Continuous life test:	
	The part will be subjected to 72 hours at 45°C with 12 V, 2048 Hz applied.	After the test, the part shall meet specifications without any damage to the appearance. After
	 Intermittent life test: A duty cycle of 1 minute on, 1 minute off, a minimum of 10,000 times at room temp. (+25 ±10°C) with 12 V, 2048 Hz applied. 	4 hours at +25°C, the SPL should be within \pm 10 dBA of the initial SPL.

Test Conditions

Standard Test Condition	a) Tempurature: +5 ~ +35°C	b) Humidity: 45 - 85%	c) Pressure: 860 - 1060 mbar
Judgement Test Condition	a) Tempurature: +25±2°C	b) Humidity: 60 - 70%	c) Pressure: 860 - 1060 mbar

